

Bookworm Fiction and Nonfiction Sheets and Centers by Susan Brown

Copyright © 2016 by Susan Brown. All rights reserved.

Warm Hearts Publishing

Terms of Use:

The purchase of this material entitles the buyer to print and/or reproduce the pages for homeschool, classroom and small group use only. The printing and reproduction of these materials for an entire school or district is prohibited. All other use or reproduction of these materials requires the prior written consent of the author.

Disclaimer:

Any perceived slights of specific persons, peoples, or organizations in this book are unintentional.

Fonts courtesy of Kimberly Geswein. Images courtesy of openclipart.org and Footage Firm.

If you like this book, you may be interested in some of our other products.



Find these and more at: www.WarmHeartsPublishing.com

## Introduction

Thank you for purchasing Bookworm Sort Fiction and Nonfiction Sheets and Centers. I hope it helps the children you work with learn about fiction and nonfiction books.

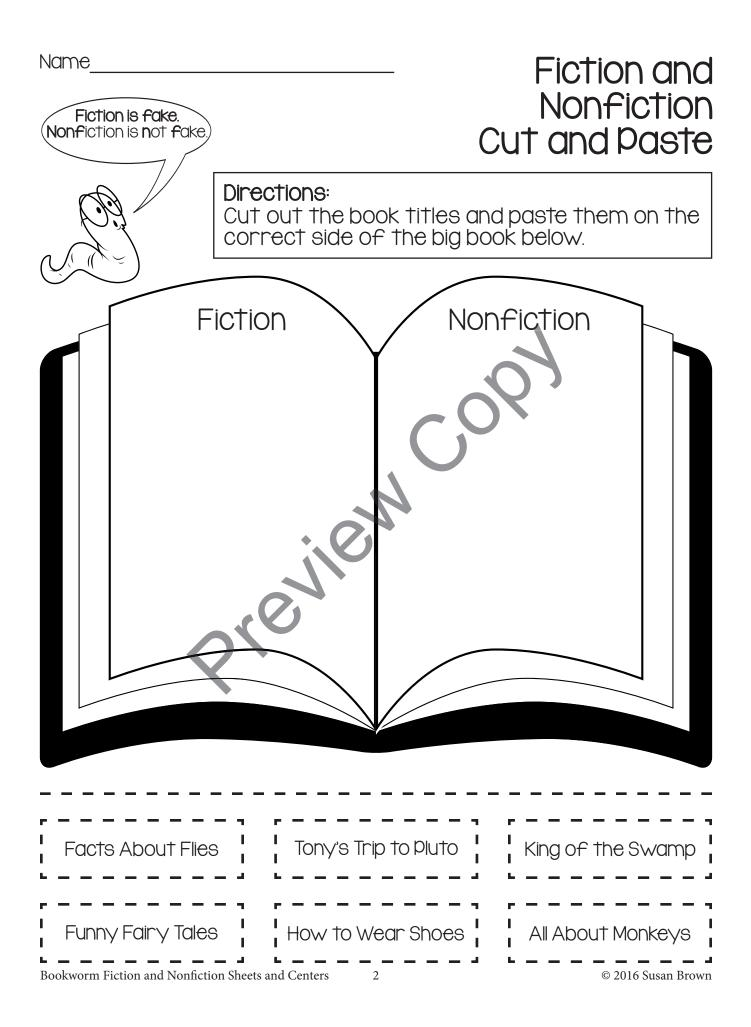
This product comes with two worksheets, two centers, and answer keys. One worksheet is a cut and paste activity and the other requires children to label book titles as **fiction** or **nonfiction**. The centers require children to sort book titles by category.

#### Instructions for Making the Bookworm Sort Centers:

Print the Bookworm Sort pages on paper or cardstock. You'll need to copies of each if you want to have both centers available at the same time. Laminate for durability if desired. Print the Books on cardstock and cut out. Laminate for durability if desired. Print the labels, answer keys, and directions on paper or card stock and cut out. Glue the labels onto business sized envelopes. If you like, you can laminate the answer keys and directions for durability.

To make the Centers, put the book cards and directions into an envelope. Glue or tape the label to the outside of the envelope.

Answer keys can be stored in a separate envelope.



#### Bookworm Fiction and Nonfiction Sheets and Centers

# Is It Fiction or Nonfiction?

### Directions

Read the book titles below. Write either **fiction** or **nonfiction** on the line next to each title.

I. Cooking with Cauliflower	l
2. Where to Buy the Best Peas	2
3. The Dog Who Wanted a Peanut	3
4. How to Grow Weeds	Ч
5. Lucky Larry Saves the Day	5
6. The Land of Dancing Elephants	6
7. Rats and Rabbits	7
8. The Mysterious Motorboat	8
9. How to Dunk Donuts	q
10. An Illustrated History of Gum	IO
II. The Case of the Disappearing Ant	II
12. Sniggety Snaggety Snoo	12
13. Toenail Clipping Tips	I3
IH. The Secret Window	H
15. All About Pansies	15

Bonus: Make up your own titles for fiction and nonfiction books.


Fiction:

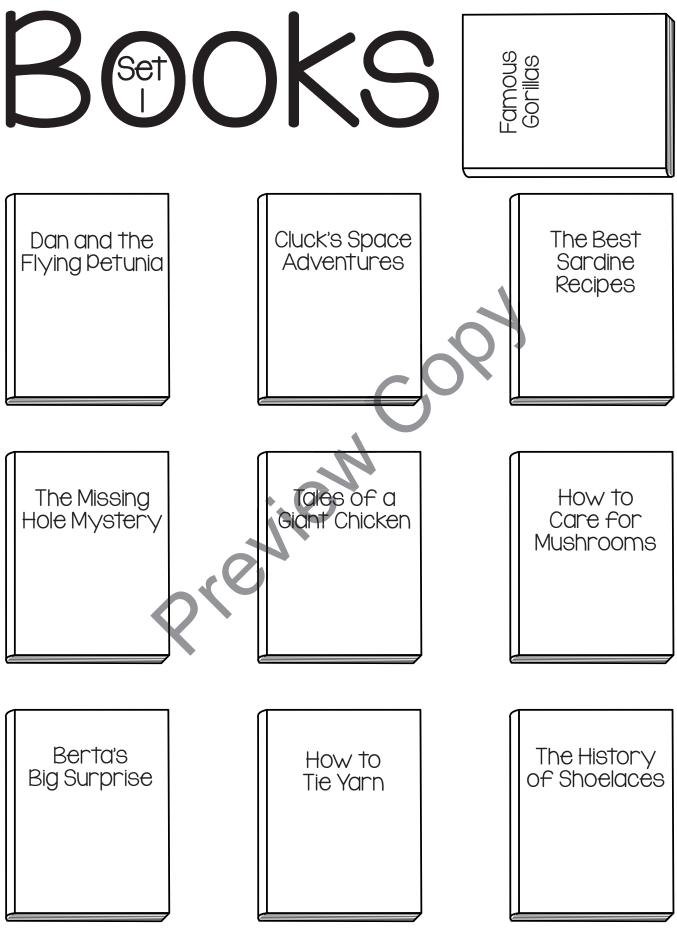
© 2016 Susan Brown

Fiction is fake.

(Nonfiction is not fake.

3





Labels, Answer Keys, and Directions for Centers

